



On THE SPOT TRAINING

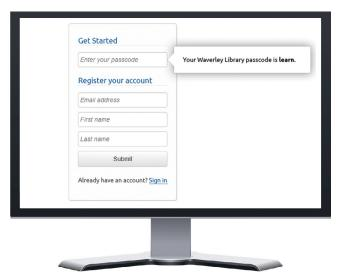
Infobase Learning Cloud provides over 30,000 video tutorials covering 110 different software programs.

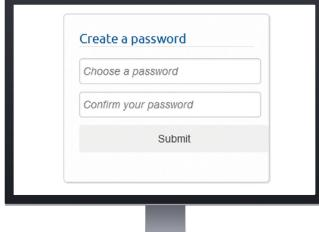
platformapi.learningcloud.infobase.com/register/Waverley

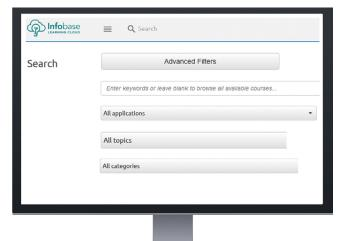
STEP1 Create an account with your passcode learn, a name and email address

STEP2 Confirm your account. An email including a confirmation link will be sent to the address you provided. In order to finish creating your account, you must check your email and click the confirmation link.

STEP3 Create a password







STEP 4 SEARCH

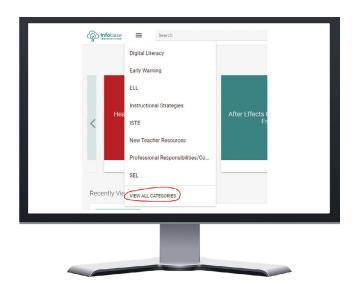
Finding modules that meet your needs is swift and easy through the following search capabilities:

- Using 1 or more keywords
- Leveraging advanced filtering to narrow search results
- Sort results by relevance, date, title name



STEP5 EXPLORE TOPICS

Select up to three topics on the home page to help you discover modules that best fit your interests and needs. These include content around Planning, Learning Environment, Instructional Strategies and more.







STEP6 PATHWAYS

Take your online learning to the next level using a Pathway, which groups individual, but related modules together to make up a larger concept. Click on 'Pathways' in the top navigation bar which takes you to the Pathways home page; you can filter and find a Pathway that is relevant to you.

Oase



ACCOMPLISHMENTS

After completing a full module or pathway, and all aspects of the Learning Framework, you can see your hard work shown on your accomplishments page. You are able to print, email or share your certificates, transcripts or badges right from there if needed.